

22-23 Climate Survey for Parents/Guardians

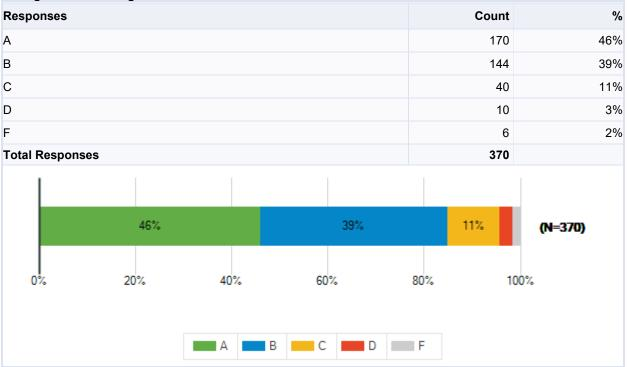
Survey Results

Leaman Junior High

Lamar Consolidated ISD February 1 - 22, 2023



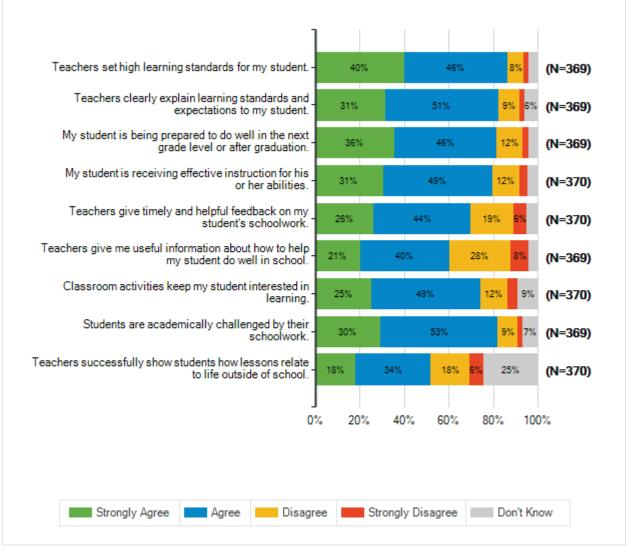
Students receive grades of A, B, C, D or F to report the quality of their work. What grade would you give the overall quality of the education at your student's school? On this scale, A represents outstanding, C is average and F is failing.



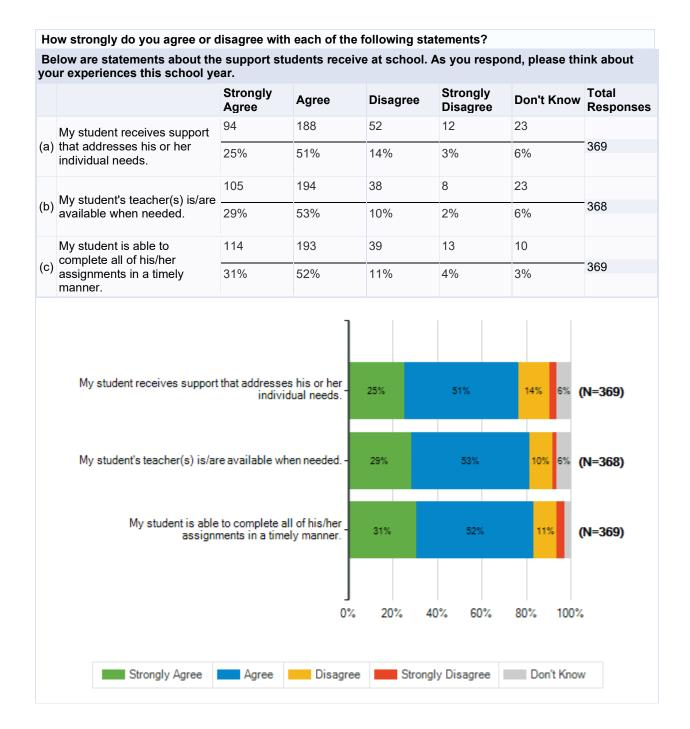
How strongly do you agree or disagree with each of the following statements?

Below are statements about the quality of education your student receives at this school. As you respond, please think about your experiences this school year.

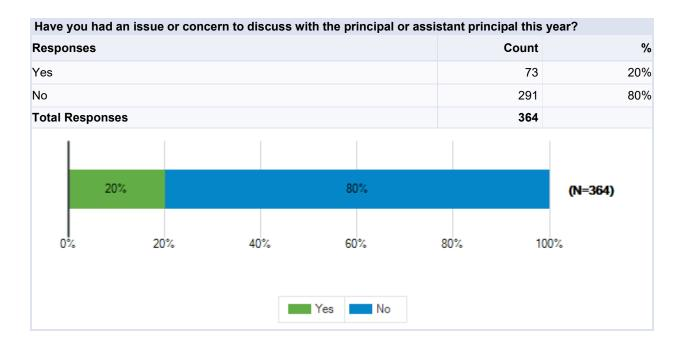
		Strongly Agree	Agree	Disagree	Strongly Disagree	Don't Know	Total Responses
	Teachers set high learning	148	170	28	8	15	
(a)	standards for my student.	40%	46%	8%	2%	4%	369
	Teachers clearly explain	116	188	35	8	22	
(b)	learning standards and expectations to my student.	31%	51%	9%	2%	6%	369
	My student is being prepared	132	169	43	9	16	
(c)	o do well in the next grade evel or after graduation.	36%	46%	12%	2%	4%	369
	My student is receiving effective instruction for his or ner abilities.	113	181	45	14	17	
(d)		31%	49%	12%	4%	5%	370
	Teachers give timely and	97	162	70	22	19	
(e)	helpful feedback on my student's schoolwork.	26%	44%	19%	6%	5%	370
	Teachers give me useful	76	146	102	30	15	
(f)	information about how to help my student do well in school.	21%	40%	28%	8%	4%	369
	Classroom activities keep my	94	180	46	17	33	
(g)	student interested in learning.	25%	49%	12%	5%	9%	370
	Students are academically	109	194	33	8	25	
(h)	challenged by their schoolwork.	30%	53%	9%	2%	7%	369
	Teachers successfully show	68	124	65	22	91	
(i)	students how lessons relate to life outside of school.	18%	34%	18%	6%	25%	370



		Strongly Agree	Agree	Disagree	Strongly Disagree	Don't Know	Total Responses
	There is a teacher, counselor, or other staff member to	134	183	19	8	25	
a)	whom my student can go to for help with a school problem.	36%	50%	5%	2%	7%	369
	There is a teacher, counselor, or other staff member to	107	161	33	11	56	
b)	whom my student can go to for help with a personal problem.	29%	44%	9%	3%	15%	368
	Students receive the support they need to prepare for the	102	180	39	13	36	
c)	next grade level/life after high school.	28%	49%	11%	4%	10%	370
	This school offers students a	135	185	24	8	18	
d)	variety of extracurricular activities.	36%	50%	6%	2%	5%	370
	There is a teacher, counsel to whom my student can go There is a teacher, counsel to whom my student can go to	or, or other sta	th a school - problem. aff member	36%	50%		N=369) N=368)
			problem.	2010	11.0	··· ··· (N-300)
	Students receive the suppor the next grade le	t they need to wel/life after h	prepare for _ igh school	28%	49%	11% 10% (N=370)
	the next grade le	t they need to wel/life after h ffers students extracurricula	igh school. a variety of	28% 36%	49% 50%		N=370) N=370)



		Strongly Agree	Agree	Disagree	Strongly Disagree	Don't Know	Total Responses
	The principal and assistant principal(s) make decisions	137	173	20	11	28	
a)	that are in the best interests of all students.	37%	47%	5%	3%	8%	369
	The principal and assistant principal(s) clearly	148	168	15	7	32	
))	communicate the school's goals for the upcoming school year.	40%	45%	4%	2%	9%	370
	The principal and assistant principal(s) are visible on	146	136	10	4	74	
c)	campus throughout the school day.	39%	37%	3%	1%	20%	370
	The principal and assistant	155	142	11	1	58	
d)	principal(s) are visible at school events.	42%	39%	3%	0%	16%	367
	The principal and as decisions that are			37%	47%	8% (N=369)
	The principal and ass communicate the school	's goals for th	oal(s) clearly ne upcoming - school year.	40%	45%	9% (N=370)
	The principal and assista on campus th	ent principal (s proughout the	s) are visible school day.	39%	37%	20% (N=370)
	The principal and assista		s) are visible hool events.	42%	39%	16% (N=367)
] 0%	20% 4			

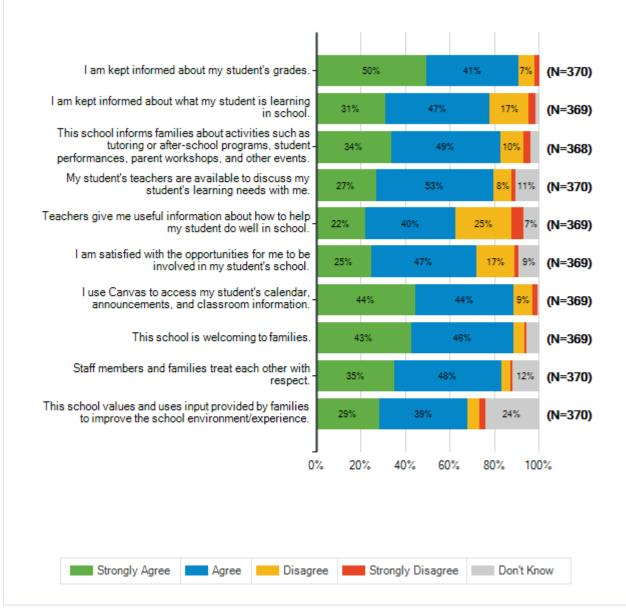


	ıbsp nen you have had an issue o	r concern to	discuss wit	h a school ad	ministrator		
		Strongly Agree	Agree	Disagree	Strongly Disagree	Don't Know	Total Responses
	ha an dha suga asallada da	30	28	8	2	5	
(a)	he or she was available to talk to you.	41%	38%	11%	3%	7%	73
	he or she was courteous	31	25	7	5	5	
b)	and listened to your concerns.	42%	34%	10%	7%	7%	73
	he or she responded to	31	26	6	5	5	
c)	your concerns in a professional manner.	42%	36%	8%	7%	7%	73
	he or she resolved your	28	19	9	9	8	
d)	he or she resolved your concerns.	38%	26%	12%	12%	11%	73
	he or she was court	eous and liste		42%	34%	11% 7% (N=73)
			concerns.	42%	34%	10% 7% 7% (N=/3)
	he or she respon	ded to your co professio	oncerns in a nal manner.	42%	36%	<mark>8% 7%</mark> 7% (N=73)
	he or she	e resolved you	ur concerns	38%	26% 12	2% 12% 11% (N=73)
			0%	. 20% 4	40% 60%	80% 100%	•
	Strongly Agree	Agree	Disagre	e Stron	gly Disagree	Don't Know	1

How strongly do you agree or disagree with each of the following statements?

Below are statements about the relationship between you and your student's school. As you respond, please think about your experiences this school year.

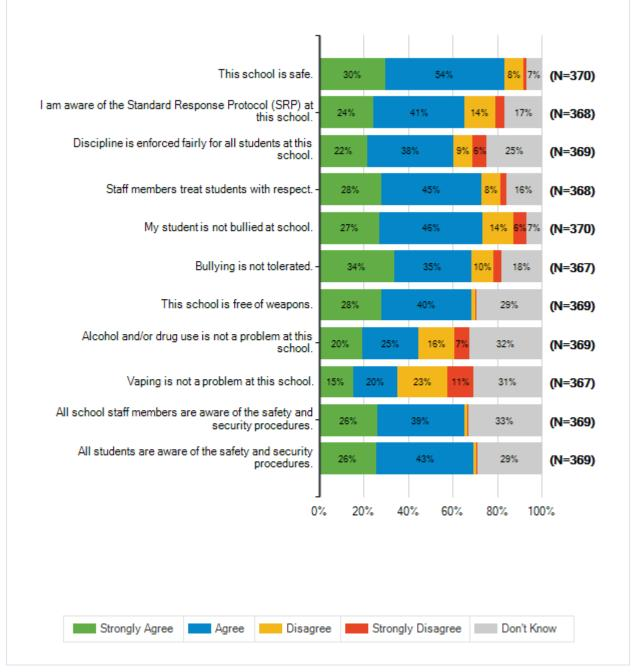
		Strongly Agree	Agree	Disagree	Strongly Disagree	Don't Know	Total Responses
	I am kent informed about my	184	152	26	8	0	
(a)	I am kept informed about my student's grades.	50%	41%	7%	2%	0%	370
	I am kept informed about	115	173	64	12	5	
(b)	what my student is learning in school.	31%	47%	17%	3%	1%	369
	This school informs families about activities such as tutoring or after-school programs, student performances, parent workshops, and other events.	124	180	38	12	14	
(c)		34%	49%	10%	3%	4%	368
	My student's teachers are	100	195	30	6	39	
(d)	available to discuss my student's learning needs with me.	27%	53%	8%	2%	11%	370
	Teachers give me useful	82	149	93	19	26	
e)	information about how to help my student do well in school.	22%	40%	25%	5%	7%	369
	I am satisfied with the	92	173	64	7	33	
(f)	opportunities for me to be involved in my student's school.	25%	47%	17%	2%	9%	369
	I use Canvas to access my	164	163	32	8	2	
(g)	student's calendar, announcements, and classroom information.	44%	44%	9%	2%	1%	369
	This askes lis unlessing to	158	169	18	4	20	
(h)	This school is welcoming to families.	43%	46%	5%	1%	5%	369
	o	130	178	15	4	43	
(i)	Staff members and families treat each other with respect.	35%	48%	4%	1%	12%	370
	This school values and uses input provided by families to	106	145	20	10	89	
(j)	improve the school environment/experience.	29%	39%	5%	3%	24%	370



How strongly do you agree or disagree with each of the following statements?

Below are statements related to safety and behavior. As you respond, please think about your experiences this school year.

		Strongly Agree	Agree	Disagree	Strongly Disagree	Don't Know	Total Responses
		110	198	31	6	25	
(a)	This school is safe.	30%	54%	8%	2%	7%	370
	I am aware of the Standard	90	151	50	16	61	
(b)	Response Protocol (SRP) at this school.	24%	41%	14%	4%	17%	368
	Dissipling is optorood fairly for	81	142	32	23	91	
(c)	Discipline is enforced fairly for all students at this school.	22%	38%	9%	6%	25%	369
	Staff members treat students	104	164	31	10	59	
(d)	with respect.	28%	45%	8%	3%	16%	368
	My student is not bullied at	101	171	51	21	26	
(e)	school.	27%	46%	14%	6%	7%	370
		124	127	36	13	67	
(f)	Bullying is not tolerated.	34%	35%	10%	4%	18%	367
	This school is free of	104	149	6	2	108	
(g)	weapons.	28%	40%	2%	1%	29%	369
	Alcohol and/or drug use is not	72	93	60	25	119	
(h)	a problem at this school.	20%	25%	16%	7%	32%	369
	Vaping is not a problem at	56	73	83	42	113	
(i)	this school.	15%	20%	23%	11%	31%	367
	All school staff members are	97	144	5	1	122	
(j)	aware of the safety and security procedures.	26%	39%	1%	0%	33%	369
	All students are aware of the	96	160	4	3	106	
(k)	safety and security procedures.	26%	43%	1%	1%	29%	369



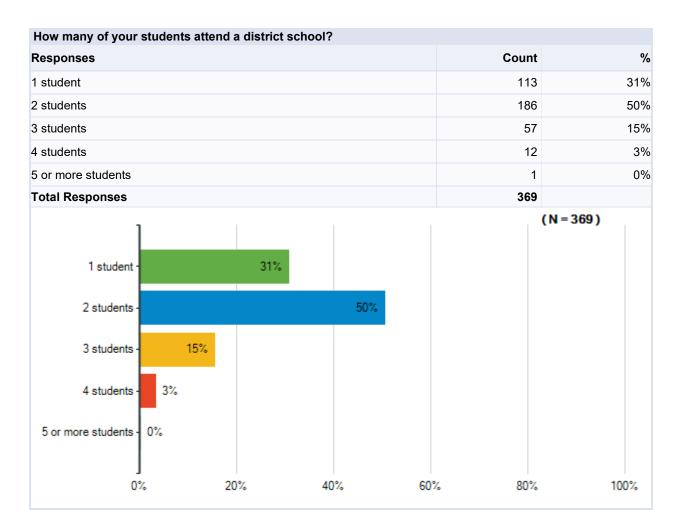
		Strongly Agree	Agree	Disagree	Strongly Disagree	Don't Know	Total Responses
		162	182	7	4	15	
a)	My student's school is clean.	44%	49%	2%	1%	4%	370
	My atudant has the resources	144	188	14	4	20	
c)	My student has the resources needed for classes.	39%	51%	4%	1%	5%	370
	My student's school is well- maintained, with working air	183	167	6	3	11	
'	conditioning and heat, adequate lighting, and well- kept grounds.	49%	45%	2%	1%	3%	370
	My	student's sch	ool is clean	44%	493	% (N=370)
	My student has the resou	irces needed	for classes	39%	51%		N=370)
	My student's school is well- air conditioning and he	at, adequate		49%	4	5% (N=370)
			د %0	20% 4	40% 60%	80% 100%	

Culture and ClimateThinking about Leaman Junior High , how strongly do you agree or disagree with each of the following statements?

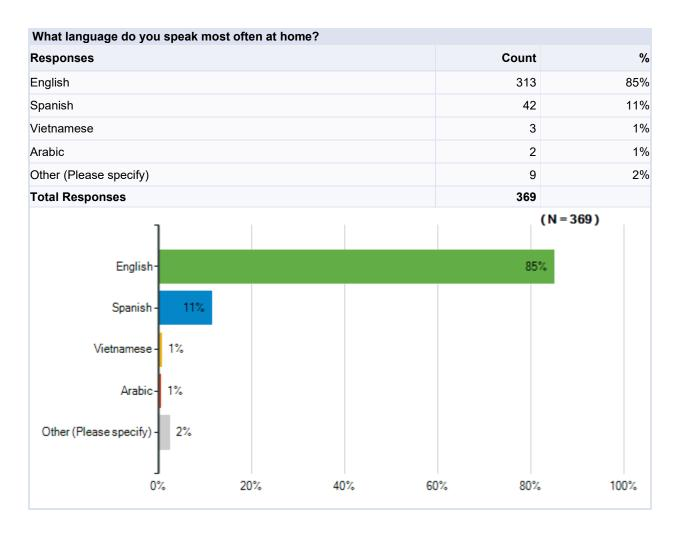
Culture and ClimateThinking about Leaman Junior High , how strongly do you agree or disagree with each of the following statements?

		Strongly Agree	Agree	Disagree	Strongly Disagree	Don't Know	Total Responses
	School leaders and staff at my student's school are	154	152	8	7	49	
(a)	welcoming to families of all cultures.	42%	41%	2%	2%	13%	370
	School leaders and staff at my student's school are	151	148	10	6	55	
b)	welcoming to families of all economic backgrounds.	41%	40%	3%	2%	15%	370
	School leaders and staff at my student's school are	150	154	5	6	55	
2)	welcoming to families of all races/ethnicities.	41%	42%	1%	2%	15%	370
	School leaders and staff at my student's school are	150	145	4	3	68	
d)	welcoming to families of all religions.	41%	39%	1%	1%	18%	370
	School leaders and staff at my student's school are	143	134	4	2	87	
e)	welcoming to families who speak languages other than English.	39%	36%	1%	1%	24%	370
	School leaders and staff welcoming	at my student's to families of a	school are	1000			
	School leaders and staff welcoming	at my student's to families of a	school are	100			
School leaders and staff at my student's school are welcoming to families of all economic backgrounds.				42%	41%	13% ((N=370)
		at my student's	school are	42%	41% 40%		(N=370) (N=370)
		at my student's Il economic ba at my student's	school are ckgrounds.			15% (
	welcoming to families of a School leaders and staff welcoming to famil School leaders and staff	at my student's Il economic ba at my student's ies of all races/	school are ckgrounds. school are ethnicities.	41%	40%	15% (15% ((N=370)
	welcoming to families of a School leaders and staff welcoming to famil School leaders and staff	at my student's Il economic ba at my student's ies of all races/ at my student's to families of a at my student's	school are ckgrounds. school are ethnicities. school are Il religions.	41% 41%	40% 42%	15% (15% (18% ((N=370) (N=370)
	welcoming to families of a School leaders and staff welcoming to famil School leaders and staff welcoming School leaders and staff	at my student's Il economic ba at my student's ies of all races/ at my student's to families of a at my student's	school are ethnicities. school are school are ll religions. school are s other than English.	41% 41% 41% 39%	40% 42% 39% 36%	15% (15% (18% (24% ((N=370) (N=370) (N=370) (N=370)
	welcoming to families of a School leaders and staff welcoming to famil School leaders and staff welcoming School leaders and staff	at my student's Il economic ba at my student's ies of all races/ at my student's to families of a at my student's	school are ckgrounds. school are ethnicities. school are Il religions. school are s other than	41% 41% 41% 39%	40% 42% 39%	15% (15% (18% ((N=370) (N=370) (N=370) (N=370)

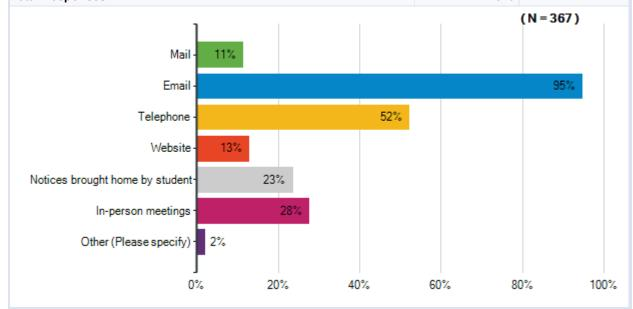
Responses				Count	%
Pre-Kindergarten				0	0%
Kindergarten				0	0%
Grade 1				0	0%
Grade 2				0	0%
Grade 3				0	0%
Grade 4				0	0%
Grade 5		0	0%		
Grade 6				3	1%
Grade 7				178	49%
Grade 8				183	50%
Grade 9				3	19
Grade 10				0	0%
Grade 11				0	0%
Grade 12				0	0%
Total Responses				367	
				(N=3	367)
Pre-Kindergarten - 0% Kindergarten - 0% Grade 1 - 0% Grade 2 - 0% Grade 3 - 0% Grade 4 - 0% Grade 5 - 0% Grade 6 - 1% Grade 7 - Grade 8 - Grade 9 - 1%		49% 50%			
Grade 10 - 0% Grade 11 - 0% Grade 12 - 0%					
0%	20%	40%	60%	80%	100%



 Does vour stude	nt receive any of the following services at this	school?		
		Yes	No	Total Response
		30	329	
a) Special Educa	tion	8%	92%	359
		32	323	
b) English Langu	age Learner	9%	91%	355
		79	276	
(c) Gifted Education	on	22%	78%	355
		59	298	
(d) Disability Acco	Disability Accommodations (504 Plan)			357
	Special Education-8%	32%		(N=359)
	Special Education-8%	92%		(N=359)
	English Language Learner - 9%	91%	91%	
	Gifted Education - 22%	78%		(N=355)
	Disability Accommodations (504 Plan)- 17%	83%		(N=357)
	0% 20%	% 40% 60%	80% 1	00%
	Yes No			



What are the best ways for the school to communicate with you about your student's education?							
Responses	Count	%					
Mail	41	11%					
Email	347	95%					
Telephone	191	52%					
Website	47	13%					
Notices brought home by student	86	23%					
In-person meetings	101	28%					
Other (Please specify)	7	2%					
Total Unique Responses	367						
Total Responses	820						



Note: Multiple answers per participant possible. Percentages added may exceed 100 since a participant may select more than one answer for this question.

How did you learn about this survey?			
Responses		Count	%
Email		347	94%
District All-Call system (Skylert)	3	1%	
District website	6	2%	
Facebook	2	1%	
Twitter	0	0%	
Notice brought home by student	2	1%	
From another parent	0	0%	
From a District employee	3	1%	
Local news media (TV, radio, newspaper, website	0	0%	
Other (Please specify)		5	1%
Total Responses		368	
	1	(N = 368)
Email	-		94%
District All-Call system (Skylert)	- 1%		
District website	- 2%		
Facebook	- 1%		
Twitter	- 0%		

Notice brought home by student- 1%

Other (Please specify)

Local news media (TV, radio, newspaper, website) - 0%

From another parent - 0% From a District employee - 1%

- 1%

20%

40%

60%

80%

100%

0%